

# TECHNICAL PRODUCT DATA SHEET

# L1L2-RA-2

# **GPS Active DAGR Antenna**

#### DESCRIPTION

The L1L2-RA-2 is a dual band active L1/L2 GPS antenna which is specifically designed for operation with the US DoD DAGR military grade receiver. The L1L2-RA-2 is available with a hard mount, TNC connector, and in multiple colors (per FED-STD-595B).

#### **FEATURES**

- Designed Specifically for Operation with the Defense Advanced GPS Receiver (DAGR)
- L1/L2 Dual Band
- Specification Compliant Performance Over the Entire Environmental and Voltage Range
- Bottom Mount
- Multiple Color Options

#### **OPTIONS**

The L1L2-RA-2 comes with many available options to meet specific needs. Please contact GPS Source via phone, fax, email, or visit the website for further information on product options and specifications.



# 1 L1L2-RA-2 Specifications

#### Table 1-1. Electrical Specifications

Operating Temperature -54°C to 71°C

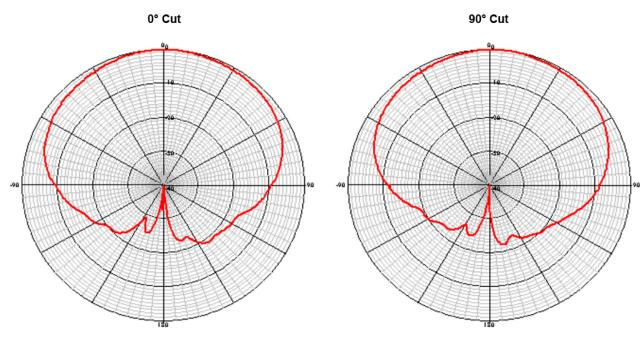
Parameter		Conditions	Min	Тур	Max	Units
Frequency Range (Passband)	L1	Ant: Output = $50\Omega$	1560.42	1575.42	1590.42	MHz
	L2		1212.60	1227.60	1242.60	
Out Impedance				50		Ω
Element Gain	L1	Output = 50Ω, 4ft G.P.	3	3.4	4	dBiC
	L2		3	6.7	7	
LNA Gain	L1	Output = 50Ω	24	26	28	dB
	L2		24	26	28	
Output SWR		Output = 50Ω			2:1	_
Required DC Input Voltage			3.0		16	VDC
LNA Current		Output = 50Ω, 3.3V		23	25	mA
LNAOP1db Compression				8		dBm
LNA OIP3				20		dBm
Noise Figure		Output = 50Ω, 3.3V			3	dB
Rejection	+/-50MHz	> 12dB				
	+/-100MHz	> 42dB				
Polarization		Right Hand Circular				
Axial Ratio at Peak		2dB Max				
Beam Width		115° +/-5° at -3dB from Peak				
Altitude		50,000ft				
Lightning Protection		DC Ground on the Antenna Element				



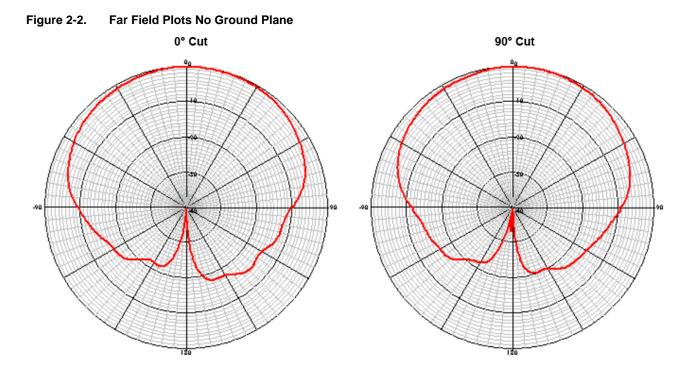
## 2 Performance Data

## 2.1 L1 Center Frequency





## 2.2 L2 Center Frequency



Page 3 of 7



L1L2-RA-2 Data Sheet 059-FAN-AGD-EEY-PY-007 04/13/2015

techsales@gpssource.com www.gpssource.com

# 3 Environmental Requirements

The L1L2-RA-2 has been designed to meet the MIL-STD-810 following requirements.

Table 3-1.	MIL-STD-810 Requirements
------------	--------------------------

Environment	MIL-STD	-810 Requirements
Mechanical Vibration	810G	Mtd 514.6
Functional Shock	810G	Mtd 516.6
Crash Hazard	810G	Mtd 516.6
Temperature and Altitude	810D	Mtd 520.0, Proc. III
Temperature Shock	810D	Mtd 503.2, Proc. I
Humidity	810D	Mtd 507.2, Proc. III
Salt Fog	810D	Mtd 509.2, Proc. I
Fungus	810D	Mtd 508.3
Sand and Dust:	810D	Mtd 510.2, Proc. I
Explosive Atmosphere	810D	Mtd 511.2, Proc. I

Page 4 of 7

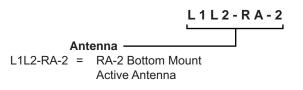


## 4 Product Options

Table 4-1. L1L2-RA-2 Available Options

Туре	Options		
Connector	TNC	Female	
Mount	Bottom Mount		
	White	Gloss	
	Black	Matte	
Color	Olive Green	Matte	
(FED-STD-595B)	Desert Sand (Standard)	Matte	
	Grey	Matte	

## 5 Product Code Decoder



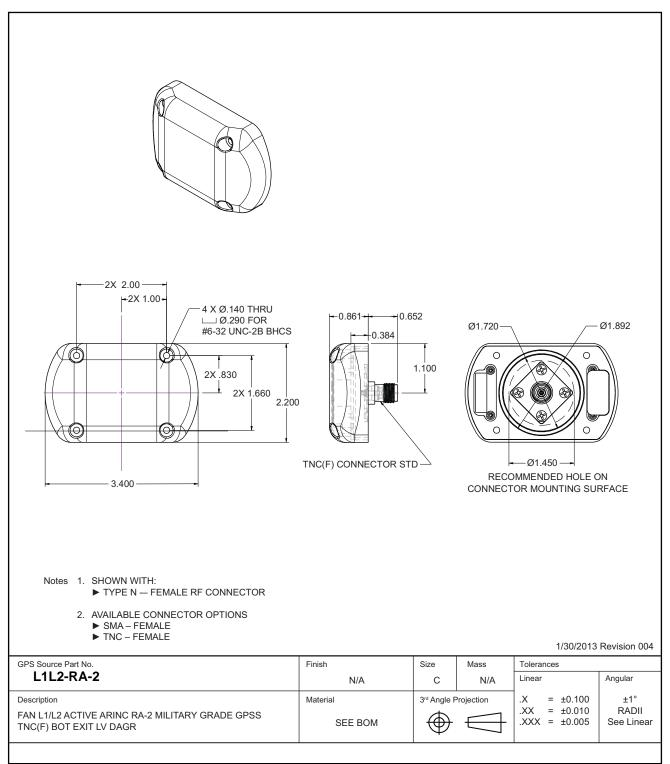
Note: To have product/part codes customized to meet exact needs, contact GPS Source at techsales@gpssource.com or visit the website at www.gpssource.com.



L1L2-RA-2 Data Sheet 059-FAN-AGD-EEY-PY-007 04/13/2015 Page 5 of 7

## 6 Mechanical Drawing

## L1L2-RA-2 GPS Active DAGR Antenna



Page 6 of 7





L1L2-RA-2 Data Sheet 059-FAN-AGD-EEY-PY-007 Page 7 of 7, 04/13/2015 64 N. Mission Drive Pueblo West, CO 81007 Phone: (+1)(719) 561.9520 Fax: (+1)(719) 565.0890 techsales@gpssource.com www.gpssource.com

AS9100C:2009 and ISO 9001:2008 Compliant Company



© 2014 GPS Source, Inc. All rights reserved.

GPS Source, Inc., GPS Live Inside, GPS Source logo, and other GPS Source, Inc. products, brands, and trademarks mentioned in this document are property of GPS Source, Inc. and/or its affiliates in the United States and/or other countries. Other products, brands, and trademarks are property of their respective owners/companies. Any rights not expressly granted herein are reserved.

DISCLAIMER: The materials in this document could include inaccuracies or typographical errors and are subject to change at any time. The materials are provided "as is" without warranty of any kind. To the maximum extent permitted by applicable law, GPS Source, Inc. and its suppliers hereby disclaim all warranties, either expressed or implied, and conditions with respect to the materials, their quality, performance, suitability, merchantability, fitness for a particular purpose, title, and non-infringement. LIMITATION OF LIABILITY: IN NO EVENT WILL GPS SOURCE, INC. AND ITS SUPPLIERS BE LIABLE FOR INDIRECT, SPECIAL, INCIDENTAL, OR CONSEQUENTIAL DAMAGES, WHETHER IN AN ACTION OF CONTRACT OR TORT, ARISING OUT OF THE USE OR INABILITY TO USE THE MATERIALS AVAILABLE IN THIS DOCUMENT, EVEN IF ADVISED OF THE POSSIBILITY OF SUCH DAMAGES. IN PARTICULAR AND WITHOUT LIMITATION, GPS SOURCE, INC. SHALL HAVE NO LIABILITY FOR ANY LOSS OF USE, DATA, INCLUDING THE COSTS OF RECOVERING SUCH DATA, OR PROFITS.